Specifications

For other materials or modifications, please consult TESCOM.

OPERATING PARAMETERS

Pressure rating per criteria of ANSI/ASME B31.3

Controlled Pressure Ranges

0-20, 0-50, 0-125, 0-200 psig 0-1.4, 0-3.4, 0-8.6, 0-13.8 bar 0-300 psig / 0-20.7 bar for Air Load

Design Proof Pressure

150% maximum rated

Leakage

Bubble-tight

Operating Temperature

-20°F to 165°F / -29°C to 74°C

Flow Capacity

 $C_{V} = 5.0$



Body, Bonnet, Back-cap

316 Stainless Steel or Brass

Main Valve Seat

Buna-N, Ethylene Propylene (E.P.), Chemraz®, or Viton®

Diaphragm

Gylon®, Viton®

O-Rinas

Buna-N, Ethylene Propylene (E.P.), Chemraz®, or Viton®

Remaining Parts

300 Series Stainless Steel, Nitronic 60

OTHER

Cleaning

CGA 4.1 and ASTM G93

Weight

Stainless Steel: 15 lbs / 6.8 kg

Brass: 16 lbs / 7.3 kg

Viton® is a registered trademark of E.I. du Pont de Nemours and Company. Gylon® is a registered trademark of Garlock, Inc. Chemraz® is a registered trademark of Greentweed.



DOME LOADED



TESCOM 26-2500 Series has a C_V = 5.0 for high flow backpressure applications. Large diaphragm provides excellent sensitivity and minimal crack-to-reseat pressure differential.

Application

• Pump discharge pressure control

Features and Benefits

- High flow capacity
- Close pressure differential between crack and reseat
- Bubble-tight shutoff at all reseating pressures
- Large diaphragm provides maximum sensitivity
- Dome loaded and air actuated options are available
- Four control pressure ranges

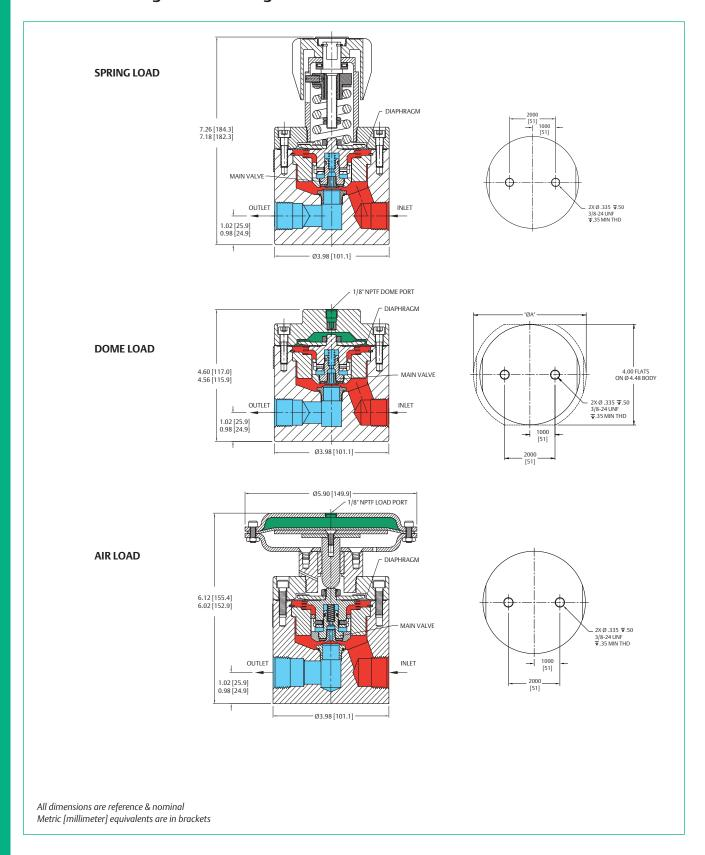






TESCOM

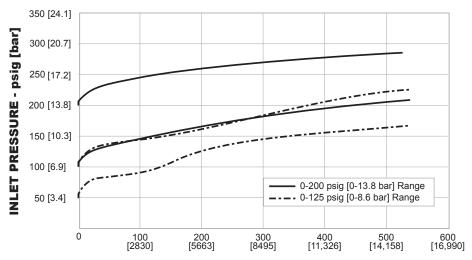
26-2500 Series Regulator Drawings



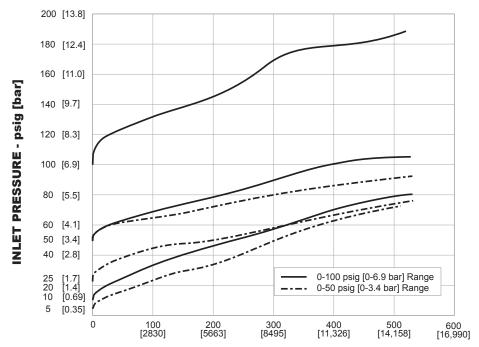


26-2500 Series Regulator Flow Charts

For more information on how to read flow curves, please refer to the Flow Curves and Calculations document (debul2007x012) in the TESCOM catalog or on www.tescom.com.



FLOW RATE - SCFM [SLPM] Nitrogen



FLOW RATE - SCFM [SLPM] Nitrogen





26-2500 Series Regulator Part Number Selector

Repair Kits, Accessories & Modifications may be available for this product. Please contact TESCOM for more information.

H - SPRING LOAD, HANDKNOB ADJUST **D** - DOME LOAD Example for selecting a part number: A - AIR LOAD 26-25 6 Ε 2 08 Н 1 G Α O-RING AND VALVE BODY, BONNET, INIFT INI FT BASIC **SEAT MATERIAL** DIAPHRAGM PORTING AND OUTLET BACK-CAP INLET PRESSURE AND OUTLET CONFIGURATION **SERIES** MATERIAL MATERIAL PORT TYPE PORT SIZE O-Ring Valve Seat **0** - 0-20 psig 26-25 1 - Brass **B** – Buna-N Buna-N 90 **1 -** SAE 08 - 1/2" G - Gylon® A - No gauge 0-1.4 bar ports 6 - 316 Stainless E - Ethylene Ethylene 2 - NPTF V - Viton® **12 -** 3/4" Steel 1 - 0-50 psig Propylene Propylene 80 (spring and **3** - MS33649 dome load 0-3.4 bar **16** – 1" M - Chemraz® Chemraz® 75 only) 2 - 0-125 psig V - Viton® Viton® B - 2 gauge ports 0-8.6 bar at 60° **3** - 0-200 psig 0-13.8 bar **3 –** 0-300 psig 0-20.7 bar F – 1 inlet gauge (air loaded only) port at 90° **D** - 0-200 psig 0-13.8 bar (dome loaded only) L – 2 gauge ports at 90°

 Λ

WARNING! Do not attempt to select, install, use or maintain this product until you have read and fully understood the TESCOM Safety, Installation and Operation Precautions.

