Calibrated Differential Switch Series CDPD1H, CDPD2H, VCDPD1H, VCDPD2H

Features

- Pressure and vacuum differential switch
- High accuracy diaphragm switch
- Calibrated dial for easy setpoint adjustment
- Factory preset or field adjustable

Applications

- Pump & compressor monitoring
- Air proving in HVAC systems
- Engine monitoring
- Machine tools
- Hydraulic power units
- Metal working
- Utility and power generation



General Specifications*

* See product configurator for additional options.

Circuit #1

Vacuum

Red

Purple

Blue

Green

Pressure

Blue

Purple

Red

Circuit #2

Vacuum

Yellow

Brown

Orange

Pressure

Orange

Brown

Yellow

Wiring Code

Lead

Normally Closed

Common

Normally Open

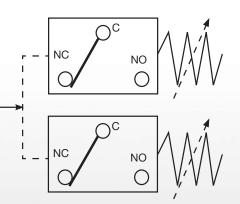
Ground

Electrical Characteristics:	All models incorporate Underwriters' Laboratories, Inc. listed single pole double throw snap-action switching elements. Switches may be wired				
Accuracy:	"normally open" or "normally closed". ± 0.5% of the adjustable range				
Switch: Type:	SPDT single or dual circuit 10 amps @ 125/250 VAC; 3 amps @ 480				
Rating:	VAC (Class A or H limit switch)				
Wetted Parts: Diaphragm: Seals:	17-7 PH stainless steel Viton [®]				
Enclosure:	Die-cast aluminum anodized				
Other Parts:	Nickel painted aluminum 300 series stainless steel				
Electrical Connection:	Free leads approximately 18" long No. 16 AWG standard AWN 105/c wire through 3/4" conduit connection.				
Enclosure Ratings:	Housed watertight housing (NEMA 4) Tamper-proof external adjustment.				
Pressure Connection:	1/8" NPT female.				

Approvals/Listings: UL:	UL listed; File # E42816				
CSA:	CSA listed under guide 380-W-1.16, Class 3231, File # 22355				
Temperature Range: Operating:	-65°F to +165°F (-54°C to 74°C)				
Adjustment Instructions: Pressure:	Turn adjustment screw clockwise to decrease pressure difference; counterclockwise to increase pressure difference				
Vacuum Differential:	Turn adjustment screw counterclockwise to decrease vacuum difference; clockwise to increase vacuum difference				
Options:	-NEMA 4X -Cleaned for oxygen service				
Shipping Weight:	Single & dual - approximate 3.50 lbs.				

Wiring Diagram

(contact status at atmospheric pressure)



Barksdale

CONTROL PRODUCTS Barksdale, Inc./Barksdale GmbH A Subsidiary of Crane Co.

Calibrated Differential Switch Series CDPD1H, CDPD2H, VCDPD1H, VCDPD2H

Technical Drawing

-В

-H

-J

-M

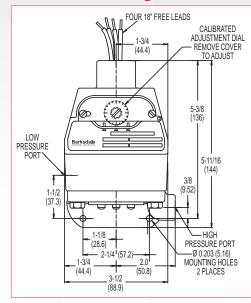
-GH

-AA

-CC

-GH

-HH



(standard for pressure range 3SS, 80SS or 150SS) 10 amps @ 125/250/480 VAC; 2 amps @ 600 VAC;

0.05 amps @ 125 VDC; 0.03 amps @ 250 VDC 10 amps @ 125/250 VAC; 3 amps @ 480 VAC;

10 amps @ 125/250 VAC; 3 amps @ 480 VAC;

amps @ 125 VDC; 0.25 amps @ 250 VDC

1 amp @ 125 VAC; with gold contacts

10 amps @ 125/250 VAC; 3 amps @ 480 VAC; 0.5

Hermetically sealed; 4 amps @ 125/250 VAC (not

Hermetically sealed: 10 amps @ 125/250 VAC (not

Hermetically sealed; 1 amp @ 125 VAC with Gold

Contacts (not available on vacuum models) Hermetically sealed; 5 amps @ 125/250 VAC (not

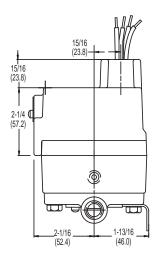
(standard for pressure range 18SS)

(comes with an elastomer boot)

available on vacuum models)

available on vacuum models)

available on vacuum models)





Dimension in inches (mm)

CDPD2H

- Option	15
-FX	NEMA 4X enclosure (not UL/CSA approved)
-Wxxx	
-Sxxx	Factory pre-set (consult factory)

Adjustable Range —

CDPD1H

Working			Adjustable Range (PRESSURE)			Approx. Deadband ²	Max. Diff.	
Range ³		Range ³	Decreasing - PSI (Bar) Inc		Increasing	g - PSI (Bar)	(Actuation Value)	(Proof)
		Max	Min	Max	Min	Max	psi-(bar)	psi (bar)
	3SS	.03 to 10	.03 (0)	2.76 (.2)	.27 (.02)	3 (.2)	.0924 (.0102)	10 (.7)
	18SS	.40 to 60	.4 (.03)	17.68 (1.2)	.72 (.05)	18 (1.2)	.1832 (.0102)	60 (4.1)
	80SS	.50 to 160	.5 (.03)	75.3 (5.1)	5.2 (.4)	80 (5.4)	2.2 - 4.7 (.13)	160 (10.9)
	150SS	1.50 to 300	1.5 (.1)	141.3 (9.6)	10.2 (.7)	150 (10.2)	3.5 - 8.7 (.26)	300 (20.4)

	Working	Working Adjustable Range (VACUUM)			1)	Approx. Deadband ² (Actuation Value)	Max. Diff. (Proof)
	Range ⁴	Range ⁴ Decreasing - In. Hg		Increasing - In. Hg			
_	Max	Min	Max	Min	Max	In. Hg	In. Hg
3SS	.06 to 20	0.06	5.49	0.57	6	.1751	20
18SS	.80 to 30	0.8	29.0	1.8	30	.44 - 1.00	30

NOTES

Consult Supplemental Guide for specific deadband values

² Deadband values indicated when used with the "standard" limit switch

³ Working range may be extended to 400 psi provided the maximum differential pressure (proof) is not exceeded

⁴ Working range may be extended to 30 in.Hg provided the maximum differential pressure (proof) is not exceeded



2

3211 Fruitland Avenue • Los Angeles, CA 90058 • 2 800-835-1060 • Fax: 323-589-3463 • www.barksdale.com CONTROL PRODUCTS