

i80 INDUSTRIAL PUMPS

Technical Specifications



TECHNICAL SPECIFICATIONS	US	METRIC	
Maximum Fluid Pressure	100 psi	6.89 bar, 0.69 MPa	
Maximum Fluid Flow	80 gpm	303 lpm	
Maximum Particle Size	0.19 in.	4.8 mm	
Environmental Temp Rating	0 to 104 °F	−18 to 40 °C	
Fluid Connection	AL, SST, HAS (1.5 in. NPT)	AL, SST, HAS (1.5 in. BSPT)	
Fluid Connection	CP, PP, PV (1.5 in. ANSI/DIN)	CP, PP, PV (1.5 in. ANSI/DIN)	
Suction Lift	Dry (13.3 ft)	Dry (4.0 m)	
Suction Lift	Wet (13.3 ft)	Wet (4.0 m)	
Approvals*	UL, ATEX, C1D1 Group D		
Fluid Section Materials	Aluminum, Stainless Steel, Polypropylene, Conductive Polypropylene, PVDF, Hastelloy		
Seat Options	Aluminum, Santoprene, Geolast, Hytrel, Stainless Steel, Buna, FKM		
Check Ball Options	TPE, Santoprene, Geolast, Hytrel, PTFE, Buna, FKM, Stainless Steel, Acetal		
Diaphram Options	2-piece PTFE, PTFE OM, Santoprene, Buna, FKM, Geolast, Hytrel		
Seals and Gasket Options	PTFE, Buna		

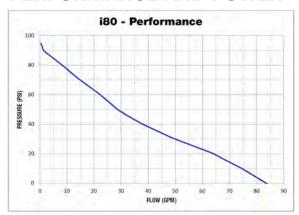
 $^{{}^\}star\!\mathsf{Approvals}$ depend on the pump configuration build

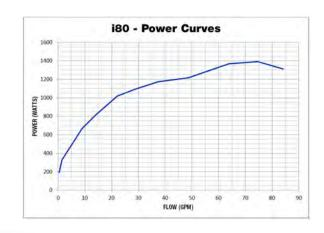
ELECTRICAL RATINGS	RATED VOLTAGE	PHASE	HERTZ	CURRENT	PLUG TYPE	APPROVALS
FC1 Motor (North America)	200–240 V	3	50/60 Hz	7.5 A	NEMA L15-20	UL, Ordinary Location
FC2 Motor (World Wide)	200–240 V	1	50/60 Hz	15 A	NEMA L15-20	UL, Ordinary Location
FC3 Motor (North America)	200–240 V	3	50/60 Hz	7.5 A	Flying Leads	UL,C1D1 Group D
FC4 Motor (World Wide)	200–240 V	1	50/60 Hz	15 A	Flying Leads	UL, ATEX

QUANTM™ i80 TECHNICAL SPECIFICATIONS



PERFORMANCE AND POWER

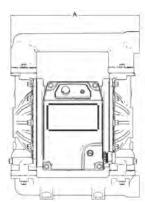




ALUMINUM PUMPS

DIM REF.	IN	CM
Α	15.07	38.28
С	13.81	35.08
D	5.17	13.13
E	19.60	49.78
F	18.30	46.48
G	1.50	3.81
Н	4.55	11.56
J	6.00	15.24
K	6.00	15.24

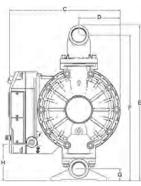
WEIGHT			
71 lb	32.2 kg		



STAINLESS STEEL & HASTELLOY

DIM REF.	IN	СМ
Α	16.10	40.89
С	13.85	35.18
D	5.21	13.23
E	18.97	48.18
F	17.75	45.09
G	1.44	3.66
Н	4.55	11.56
J	6.00	15.24
K	6.00	15.24

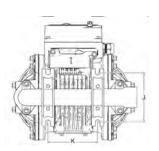
WEIGHT		
112 lb	50.8 kg	



POLYPROPYLENE, CONDUCTIVE POLYPROPYLENE & PVDF

DIM REF.	IN	CM
Α	17.60	44.70
С	13.87	35.23
D	5.23	13.28
E	22.00	55.88
F	19.30	49.02
G	3.00	7.62
Н	5.85	14.86
J	6.00	15.24
K	6.00	15.24

WEIGHT			
PP, CP	75 lb	34 kg	
PV	85 lb	38.5 kg	



QUANTM[™] **ELECTRIC PUMP**

SAVE ENERGY, CUT COSTS AND RUN CLEANER

QUANTM isn't just another electric pump: it's a game-changer. QUANTM features a revolutionary electric motor design that will reduce operational costs and keep your production lines running. It is a perfect fit for nearly any fluid application and a drop-in replacement for existing pumping technologies. Protect your bottom line by converting to a QUANTM Electric Pump.

EFFICIENT ELECTRIC DRIVE

- Up to 80% less energy consumption
- · Requires no compressed air
- · No freezing

INTEGRATED CONTROLS

- Control flow and pressure at the pump
- I/O for remote operation

SCAN FOR MORE INFORMATION



PROVEN AODD BENEFITS

- · Stalls under pressure
- Self-priming
- Dry running
- Handles solids and abrasive materials

PLUG AND PLAY

- Factory wired for quick install
- 120V and 240V options
- Hazardous Location models available

Represented by:

Zimco Instrumentation Inc.

11141 15 Street NE, Calgary, AB, T3K 0Z5, Canada

Phone: 403-253-8320 Email: info@zimco.ca Website: www.zimco.ca

THE POWER YOU EXPECT

THE SIMPLICITY WILL SURPRISE YOU

The industry of tomorrow isn't expensive, hard-to-learn, and a burden on your team. It's smart, simple, cost-effective, clean and environmentally responsible. We designed QUANTM to be quieter, lighter, more reliable, and easier for anyone in your team to maintain.

QUANTM isn't one small step toward a better facility — it's a leap into the future.



SUSTAINABLE OPERATIONS



OPERATIONAL RESILIENCE



COST SAVINGS



SIMPLIFIED MAINTENANCE









Model	QUANTM i30 (1")	QUANTM i80 (1.5")	QUANTM i120 (2")	QUANTM i120LP (2")
Material of Construction	Aluminum, Polypropylene, Conductive Polypropylene, Stainless Steel, PVDF	Aluminum, Polypropylene, Conductive Polypropylene, Stainless Steel, PVDF	Aluminum, Polypropylene, Conductive Polypropylene, Stainless Steel, Cast Iron, PVDF	Aluminum
Pressure	100 psi (7 b	oar, 0.7 MPa) 60 psi (4 bar, 0.4 MPa)		ar, 0.4 MPa)
Flow	30 gpm (115 lpm)	80 gpm (300 lpm)	120 gpm (450 lpm)	
Voltage	120V single phase	240V 3 phase		

